

### **Important Notices and Disclaimers**



This presentation contains forward-looking statements within the meaning of Section 27A of the Securities Act of 1933, as amended, or the Securities Act, and Section 21E of the Securities Exchange Act of 1934, or the Exchange Act. All statements other than statements of historical facts contained in this presentation, including statements regarding our strategy, future operations, future financial position, future revenue, projected costs, prospects, plans, objectives of management and expected market growth are forward-looking statements. These statements involve known and unknown risks, uncertainties and other important factors that may cause our actual results, performance or achievements to be materially different from any future results, performance or achievements expressed or implied by the forwardlooking statements.

The words "anticipate," "believe," "could," "estimate," "expect," "intend," "may," "plan," "potential," "predict," "project," "should," "target," "will," "would" and similar expressions are intended to identify forward-looking statements, although not all forward-looking statements contain these identifying words. These forward-looking statements are only predictions and we may not actually achieve the plans, intentions or expectations

disclosed in our forward-looking statements, so you should not place undue reliance on our forward-looking statements. Actual results or events could differ materially from the plans, intentions and expectations

disclosed in the forward-looking statements we make. We have based these forward-looking statements largely on our current expectations and projections about future events and trends that we believe may affect

our business, financial condition and operating results. These and other risks and uncertainties are described more fully in the section titled "Risk Factors" in our Annual Report on Form 10-K for the fiscal year ended December 31, 2020 filed with the Securities and Exchange Commission ("SEC"). You may access these documents for free by visiting EDGAR on the SEC website at <a href="http://www.sec.gov">http://www.sec.gov</a>. Forward-looking statements contained in this presentation are made as of this date, and we undertake no duty to update such information except as required under applicable law.

The forward-looking statements included in this presentation represent our views as of the date of this presentation. We anticipate that subsequent events and developments will cause our views to change. However, while we may elect to update these forward-looking statements at some point in the future, we have no current intention of doing so except to the extent required by applicable law. You should, therefore,

not rely on these forward-looking statements as representing our views as of any date subsequent to the date of this presentation.

This presentation contains estimates made, and other

statistical data published, by independent parties and by us relating to market size and growth and other data about our industry. We obtained the industry and market data in this presentation from our own research as well as from industry and general publications, surveys and studies conducted by third parties. This data involves a number of assumptions and limitations and contains projections and estimates of the future performance of the industries in which we operate that are subject to a high degree of uncertainty. We caution you not to give undue weight to such projections,

assumptions and estimates.

#### Non-GAAP Financial Measures

This presentation presents EBITDA and Adjusted EBITDA, consisting of income before income taxes plus depreciation and amortization, and interest expense. These financial measures are not computed in accordance with U.S. generally accepted accounting principles ("GAAP") and are shown because the Company believes these figures provide useful information to management and investors regarding certain financial and business trends relating to the Company's financial condition and operating results. The Company's calculation of EBITDA and Adjusted EBITDA may differ from methods used by other companies.



#### **Q3 Financial Results**



# Record Quarterly Revenue \$15.8 Million Record Bookings \$32.2 Million







## Q3 Highlights



## Signed TTK Partnership Agreement with True House Cannabis

- 214 VFUs
- \$73M expected revenue over the next 10 years

#### Multi-Year R&D With Curaleaf

First MSO partnership

#### **Expanded Engagement with WhiteCloud**

Shipped 114 3.6 VFUs for phase 2 expansion

#### Obtained Hemp License and Opened New State-Of-The-Art Showroom and Research Center

New HQ, showcase, and training facility



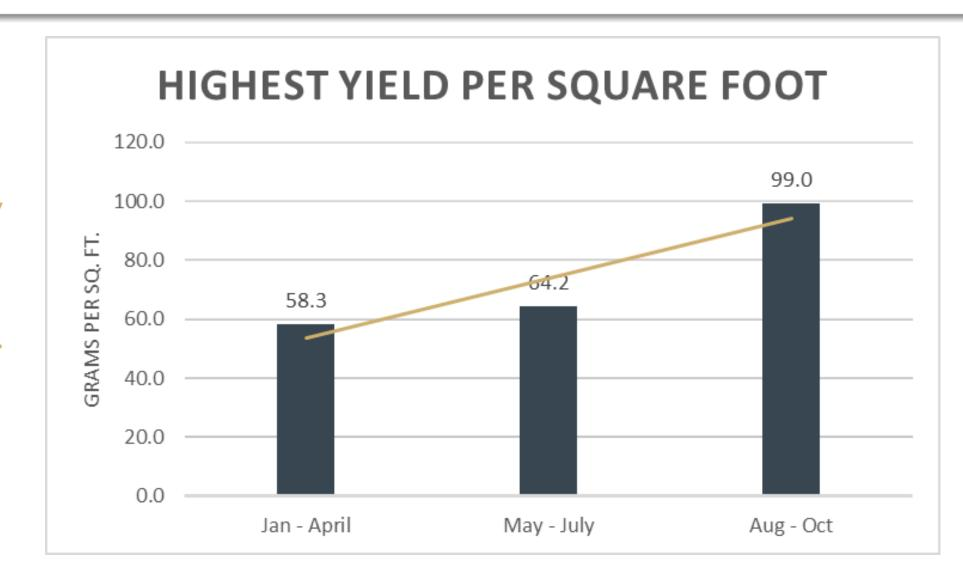


### VFU Yields: Sizable Improvement



#### Yield Advancement

- Increased by 50%, to 99 grams per sq. ft. in 3 months
- 594 grams per sq. ft. per crop cycle, (or 2,970 grams per sq. ft. per year), when triple-stacked

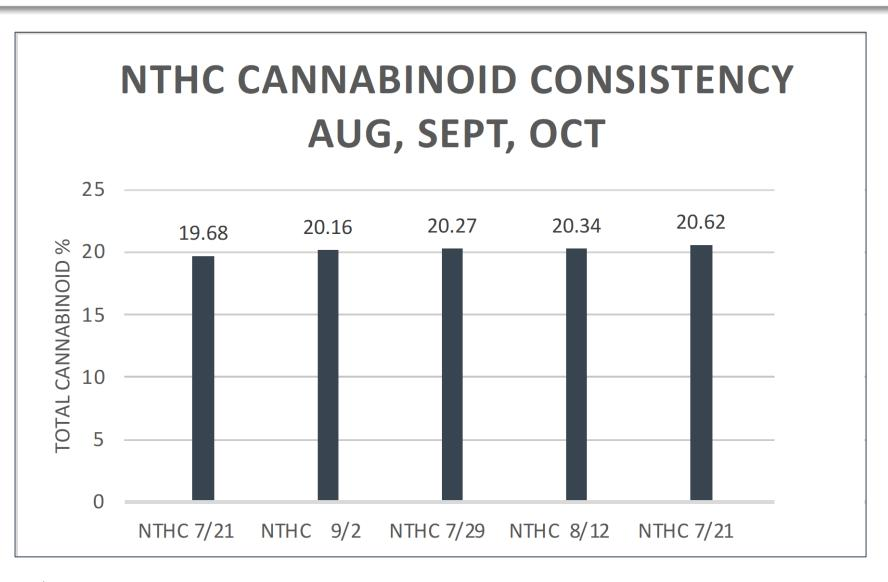


### **VFU Produced Flower Consistency**



## Strain: Notorious THC

Less than 1%
variation (19.68%
to 20.62%) in 5
most recent
batches





## Vertical Farming Unit (VFU)



## Version 3.7 Upgrades

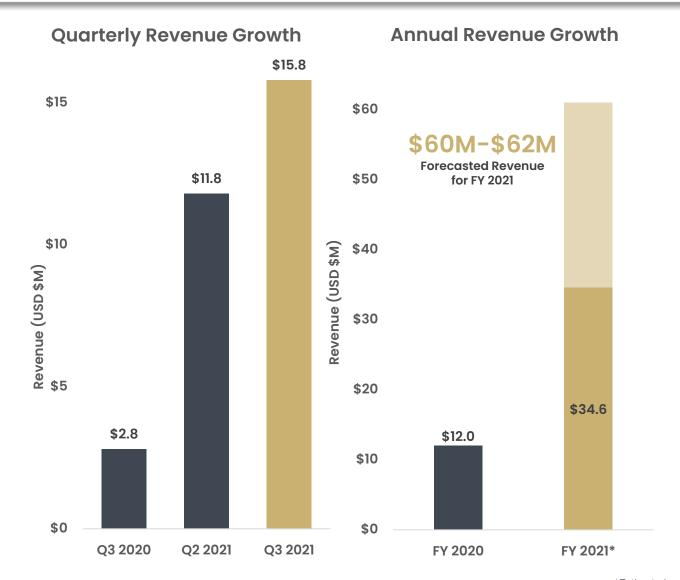
- Best-in-class spectrum adjustable lights, NSF-certified, 3.0 micro-moles per Joule
- Camera with visual AI
- Heat sanitation mode
- Soil and moisture sensor
- RFID automated harvest data capture system



## Financial Summary



	Three Months Ended September 30		Nine Months Ended  September 30	
(in \$USD 000's)	2021	2020	2021	2020
Total Revenue	15,751	2,813	34,584	7,734
Gross Profit (loss)	(380)	(199)	(393)	860
Gross Margin	(2.4%)	(7.1%)	(1.1%)	11.1%
Total Operating Expenses	9,422	2,386	21,333	9,332
Selling, general and administrative expenses	8,595	1,937	18,850	6,940
Research & Development	827	449	2,483	2,392
Net loss attributable to Agrify Corporation	(9,758)	(2,705)	(19,204)	(8,562)
Adjusted EBITDA	(5,563)	(2,104)	(14,276)	(5,577)





## **Q4 Highlights**



## Acquisition of Precision Extraction Solutions and Cascade Sciences

 Most vertically integrated total solutions provider in the cannabis and hemp market

#### First Deal in Arizona Announced with Olive El Mirage

400 VFUs

#### TTK Partnership Agreement Signed with Kief USA

- 485 VFUs
- Expected to generate approximately \$68.7M in 3 years

#### New VFU Enhancements Unveiled at MJBizCon

 Version 3.7 expected to begin shipping to customers in Q1 2022

#### Mack Molding Online for Scale-Up Manufacturing

Currently 220–240 VFUs production per month









# Bookings and Revenue Expected to Hit New Record Highs in Q4 2021







